Schematic Meeting 4

Project Schedule

Confirm Meeting Dates

Discuss Design Options

Review next Steps

SCHEDULE

Kick Off Meeting

Schematic Design:

February 1 – April 15 2010

Design Development

April 21 – June 23 2010

Construction Documents

June 23- September 20 2010

State Architect Review

October 1 2010- March 1 2011

Bid

March 1-May 15 2011

Construct

Summer 2011

SCHEDULE

Schematic #2 : Discuss Options February 11 2010 9 -11 am

Schematic # 3 Refine Selected Option March 4 2010

2-4 pm

Schematic Meeting #4 Present Final Layout March 18 2010

Design Development #1 Kick off ???????

2-4 pm

2-4 pm

SCHEMATIC DESIGN TASKS

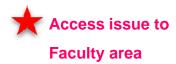
Confirm Program, Budget and Schedule

Set Priorities

TODAY

Review Refined Layout

MAIN FLOOR

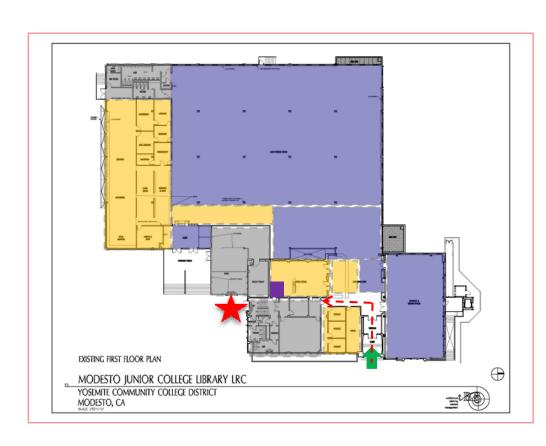


Proposed shared secondary access

Solves Faculty and tech training issue after hours access

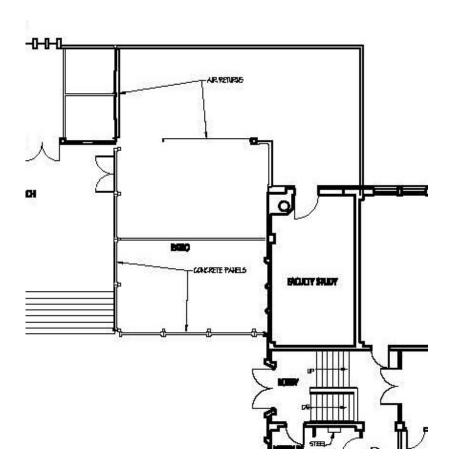
NOT POSSIBLE TO ELIMINATE ACCESS

AMOUNT OF DEMO/REMODEL AREA HAS GROWN.



Career Center Problems

- Counselor office too small to serve disabled (9 x 12 required)
- Insufficient staff space (2 FT & 2 Students)
- Need additional College Rep/Employer space
- Access to Faculty Lounge through unit.
- Lighting is tied to Library
- Need overhead projector and screen
- Work Room storage seismically unsafe.
- Workroom overcrowded (Workstation, conference table, cabinets, large format printer.
- HVAC is very loud.



Career Center Solutions

Enlarged Counseling Office

Reconfigure staff space

Space for a future staff position

Reconfigure College /Employer space

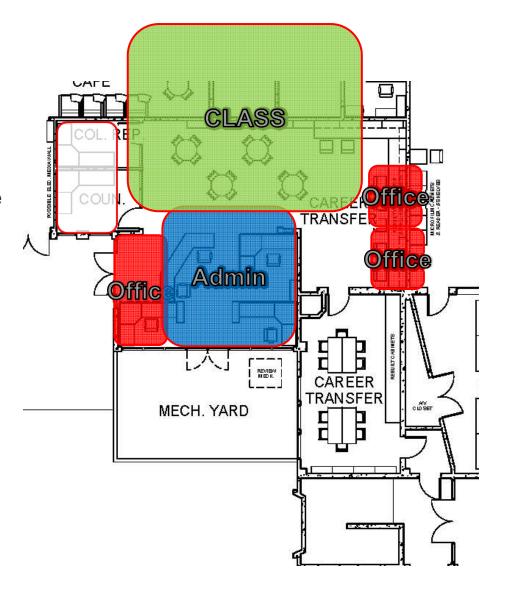
Lighting separate from Library

Add overhead projector and screen

HVAC to be studied.

Workroom

- -Move out workstation
- -New storage,
- -New flexible furniture
- -Access to toilet room.



Career Center Solutions

Enlarged Counseling Office

Reconfigure staff space

Space for a future staff position

Reconfigure College /Employer space

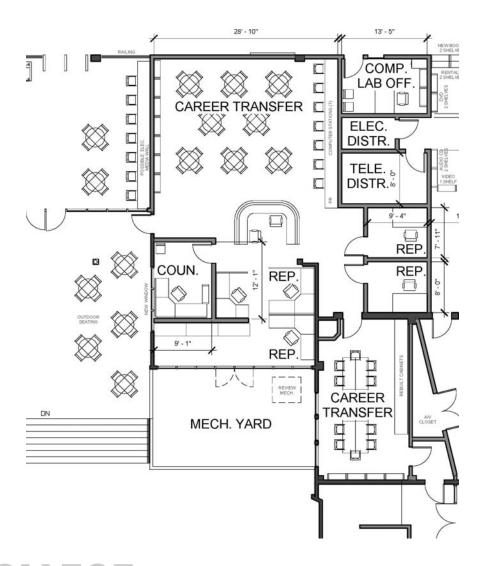
Lighting separate from Library

Add overhead projector and screen


HVAC to be studied.

Workroom

- -Move out workstation
- -New storage,
- -New flexible furniture
- -Access to toilet room.







Q & A

Next Steps